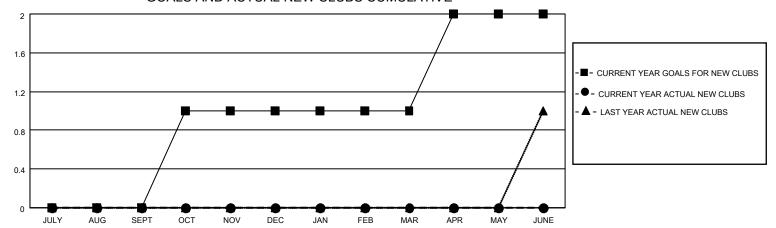
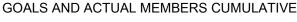
## MONTHLY MEMBERSHIP PROGRESS REPORT

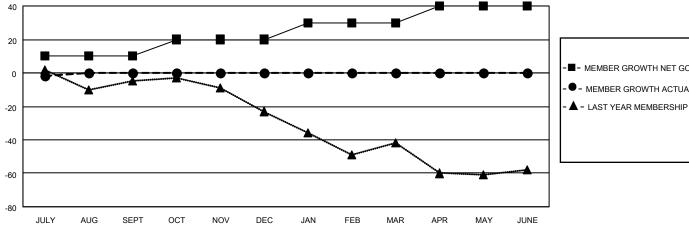
**LOCATION OHIO** District 13 OH6 Results as of: 7/31/2022

Clubs RESULTS FOR 2022-2023				Members RESULTS FOR 2022-2023			
JULY/AUG/SEPT	0	0	0	JULY/AUG/SEPT	10	4	6
OCT/NOV/DEC	1	0	0	OCT/NOV/DEC	10	0	0
JAN/FEB/MAR	0	0	0	JAN/FEB/MAR	10	0	0
APR/MAY/JUNE	1	0	0	APR/MAY/JUNE	10	0	0

## GOALS AND ACTUAL NEW CLUBS CUMULATIVE







- ▲ - LAST YEAR MEMBERSHIP ACTUAL	
- ● - MEMBER GROWTH ACTUAL	
-■- MEMBER GROWTH NET GOAL	

DROPPED CLUBS: 0	
DROPPED MEMBERS	
DECEASED	3
CLUB CANCELLED	0
OTHER	3
TOTAL	6

4 CLUBS OF 56 ADDED 1 OR MORE NEW MEMBERS	GENDER DISTRIBUTION			
MORE NEW MEMBERS	MALE FEMALE NON BINARY PREFER NOT TO ANSWER	1,082 (67.96%) 499 (31.34%) 0 (0.00%) 11 (0.69%)		
CLICK HERE FOR CUMULATIVE MEMBERSHIP DATA	TOTAL FAMILY UNIT MEMBERS 37:		2	
	FAMILY MEMBERS PAYING HALF DUES 189		9	